SYSTEM DESCRIPTION

SYSTEM CAPABLE OF SUPPORTING SPECIFIED ELECTRONICS.

PRE-ENGINEERED MODULAR CONSTRUCTION.

SUPPLIED KNOCKED-DOWN; ASSEMBLY ACCOMPLISHED WITHOUT NEED FOR WELDING OR MODIFICATIONS.

CONSTRUCTED OF STEEL SUPERSTRUCTURE FRAMEWORK CONSISTING OF END FRAMES CONNECTED BY HORIZONTAL MODESTY PANEL (STEEL SHEET INCORPORATING EASY-ACCESS CABLE RACEWAY).

TWO 1.5X3IN CABLE MANAGEMENT RACEWAYS PER WORK SURFACE, INTEGRATED CABLE CHANNEL IN BASE.

QUICK-RELEASE LIFT-OFF ACCESS PANELS LOCATED ON INSIDE OF EACH END FRAME.

COMPRISED OF STEEL END FRAMES WITH ELECTRIC-LIFT LEGS.

WORK SURFACES WITH INTEGRATED BLACK ANODIZED ALUMINUM VERSA-TRAK MOUNTING SYSTEM FOR LCD MONITOR ARRAYS.

ELECTRIC LIFT LEGS OPERATE AT 38MM/S AND ACCEPT 90LBS PER COLUMN.

WORK SURFACE HEIGHT ADJUSTMENT FROM 30 TO 46IN HIGH.

FRAME	36400	VUE A					
BASE	OPEN	OPEN HEIGHT ADJUSTABLE					
FINISH	BLACK POWDER COAT						
WORK SURFACE	SINGLE						
	☐ ¾" MDF	¾" MDF ☐ 5/8" COMPACT LAMINATE					
	BLACK	■ WHITE	GRAY	MAPLE	■ WALNUT	OTHER	
END PANELS*	☐ ¾" MCF	☐ ¾" MDF					
*MCF not available in Maple	BLACK	WHITE	GRAY	MAPLE	■ WALNUT	OTHER	
LIFTING COLUMNS	TWO SETS O	TWO SETS OF TWO COLUMNS (4 TOTAL)					
POWER COMPATIBILITY	110v	240v					
PRIVACY PANEL	PERFORATED	PERFORATED		ACOUSTICAL LIGHTING			
CONTROL INTERFACE	ANALOG		SYNERGY				
FEATURES	CPU PEDEST	ΑL					
	VERSA-TRAK						

WARRANTY

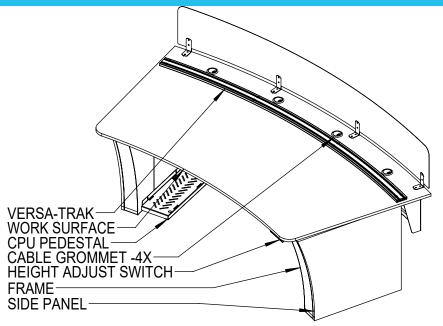
LIMITED LIFETIME WARRANTY ON ALL FIXED STEEL STRUCTURE FRAME COMPONENTS
10-YEAR WARRANTY ON ADJUSTABLE, SLIDING, OR HINGES COMPONENTS
10-YEAR WARRANTY ON LAMINATED SURFACES
5-YEAR WARRANTY ON POWER ACTUATED LIFT MECHANISMS

2-YEAR WARRANTY ON GENERAL ELECTRICAL COMPONENTS



36400 Vue A Open Base Sit-Stand

SCALE - NTS



PERFORATED
PRIVACY PANEL
MODESTY PANEL
CABLE GROMMET -7X
CABLE GROMMET -2X

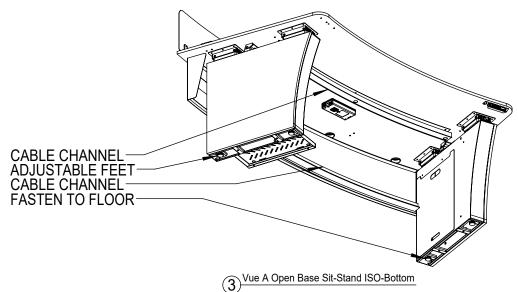
Vue A Open Base Sit-Stand ISO-Back

NOTES:

- WORK SURFACES AVAILABLE IN ¾" MDF OR 5/8" COMPACT LAMINATE (CL) CORE
- END PANELS AVAILABLE IN ¾" MCF AND ¾" MDF CORE
- APPLIES TO ALL SURFACES:
 - LAMINATE FACE COLORS ARE BLACK, WHITE, GRAY, MAPLE & WALNUT
 - o MDF CUSTOM COLOR OPTIONS; REQUIRE CONTROL SAMPLE TO MATCH

Vue A Open Base Sit-Stand ISO-Front

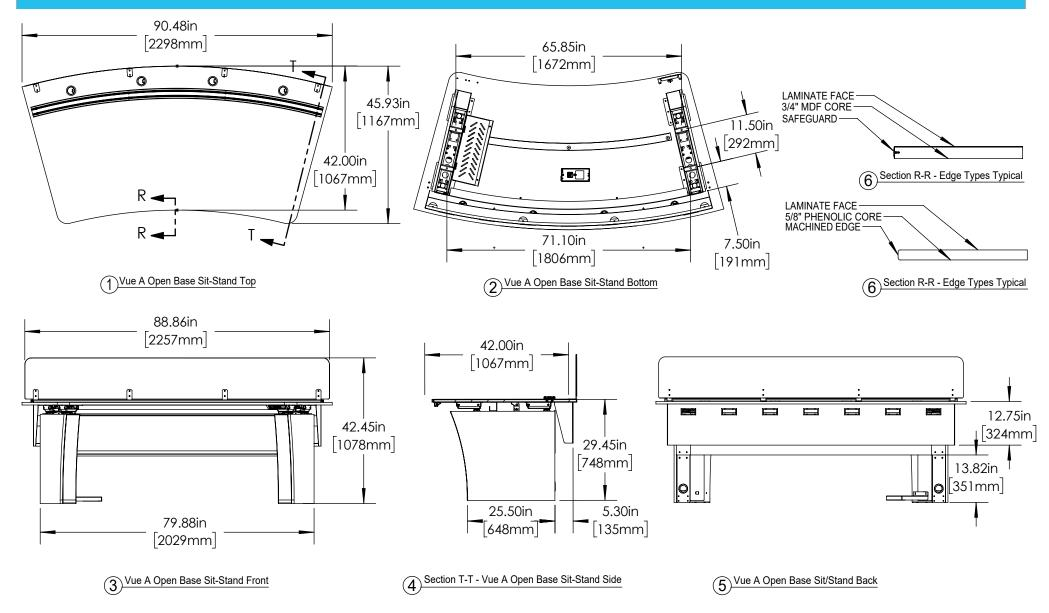
- CL CUSTOM COLORS MUST BE FROM FORMICA COLORECORE SERIES
- MCF NOT AVAILABLE IN MAPLE
- ARCHITECT TO SPECIFY GRAIN DIRECTION FOR MAPLE & WALNUT
- EDGE CONDITIONS (SECTION SHOWN ON SHEET 3, DETAIL 6)
 - WORK SURFACES
 - MDF: SAFEGUARD (T-MOLDED POLYETHYLENE PVC)
 - CL: MACHINE-SHAPED EXPOSED PHENOLIC RESIN CORE
 - PANELS
 - MCF: PVC EDGE-BANDING TO MATCH SURFACE COLOR
 - MDF: PVC EDGE-BANDING TO MATCH SURFACE COLOR





36400 Vue A Open Base Sit-Stand

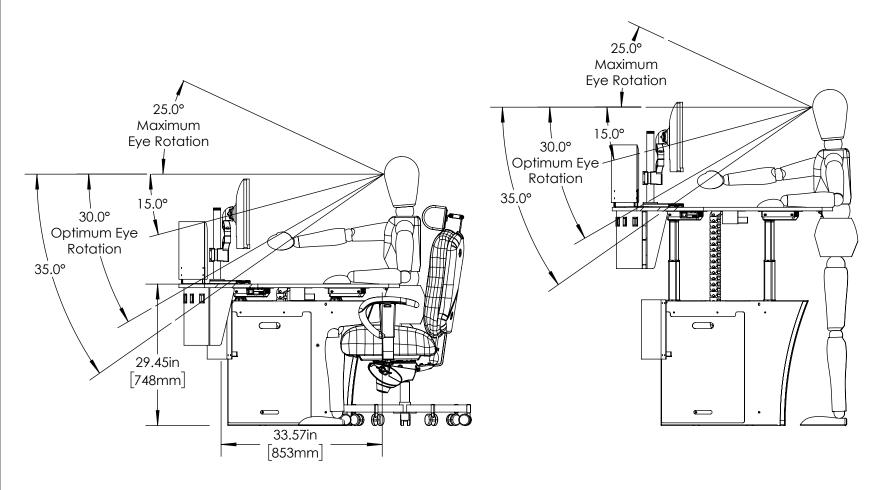
SCALE - NTS





36400 Vue A Open Base Sit-Stand

SCALE - NTS



Vue A Open Base Sit-Stand Ergonomic Detail - Sitting

(2) Vue P Open Base Sit/Stand Ergonomic Detail - Standing



36400 Vue A Open Base Sit-Stand Ergonomic Details

SCALE - NTS