SYSTEM DESCRIPTION

SYSTEM CAPABLE OF SUPPORTING SPECIFIED ELECTRONICS. PRE-ENGINEERED MODULAR CONSTRUCTION.

SUPPLIED KNOCKED-DOWN; ASSEMBLY ACCOMPLISHED WITHOUT NEED FOR WELDING OR MODIFICATIONS. CONSTRUCTED OF STEEL SUPERSTRUCTURE FRAMEWORK CONSISTING OF END FRAMES CONNECTED BY HORIZONTAL MODESTY PANEL (STEEL SHEET INCORPORATING EASY-ACCESS CABLE RACEWAY). TWO 1.5X3IN CABLE MANAGEMENT RACEWAYS PER WORK SURFACE, INTEGRATED CABLE CHANNEL IN BASE.

OUICK-RELEASE LIFT-OFF ACCESS PANELS LOCATED ON INSIDE OF EACH END FRAME.

COMPRISED OF STEEL END FRAMES.

WORK SURFACES WITH INTEGRATED BLACK ANODIZED ALUMINUM VERSA-TRAK MOUNTING SYSTEM FOR LCD MONITOR ARRAYS.

WORK SURFACE HEIGHT ADJUSTMENT FROM 30IN THROUGH LEVELING FEET. CONVERTIBLE FROM STATIONARY TO SIT-STAND POST INSTALLATION.

FRAME	36260	VUE-L 83"				
BASE	🗌 OPEN	CLOSED	🗌 HEIGHT	ADJUSTABLE	STATION	ARY
FINISH	BLACK POWDER CO	CK POWDER COAT				
WORK SURFACE	SINGLE	🗌 DUAL				
	🗌 1-1/8" LAM	🗌 1-1/8 CE		🗌 1-1/8" TF	5/8	" CL
	🗌 BLACK	🗌 WHITE	🗌 GRAY	MAPLE	U WALNUT	🗌 OTHER
VERTICAL PANEL	3⁄4" LAM	🗌 ¾" TF				
	🗌 BLACK	🗌 WHITE	🗌 GRAY	MAPLE	🗌 WALNUT	🗌 OTHER
POWER COMPATIBILITY	🗌 110v	240v				
PRIVACY PANEL	PERFORATED	ACOUSTICAL LIGHTING				
CONTROL INTERFACE	🗌 ANALOG	SYNERGY				
FEATURES	CPU SHELF	VERSA-TRAK		11U BASE RACK CABINET		
	LAMINATE DOORS	STEEL DOORS		LOCKABLE		

WARRANTY

LIMITED LIFETIME WARRANTY ON ALL FIXED STEEL STRUCTURE FRAME COMPONENTS 10-YEAR WARRANTY ON ADJUSTABLE, SLIDING, OR HINGES COMPONENTS 10-YEAR WARRANTY ON LAMINATED SURFACES 5-YEAR WARRANTY ON POWER ACTUATED LIFT MECHANISMS 2-YEAR WARRANTY ON GENERAL ELECTRICAL COMPONENTS



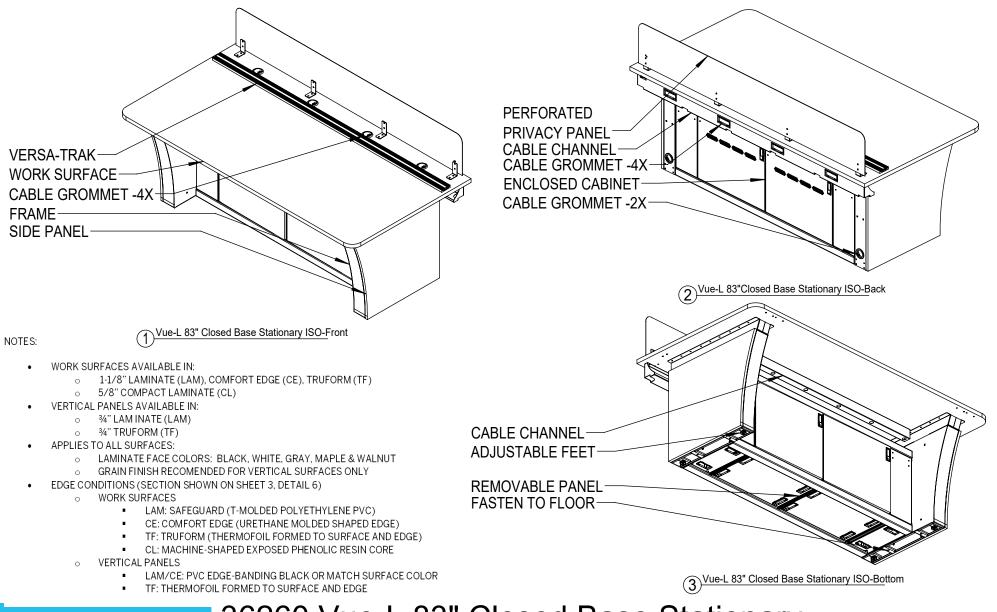
36260 Vue-L 83" Closed Base Stationary

SCALE - NTS

The copyright of this drawing and design is vested solely in the Winsted Corporation. Reproduction of the document, in whole or in part, is prohibited other than with the express permission of the above company.

Sheet

WINSTED 10901 Hampshire Ave. S Bloomington, MN 55438 800-447-2257 info@winsted.com winsted.com



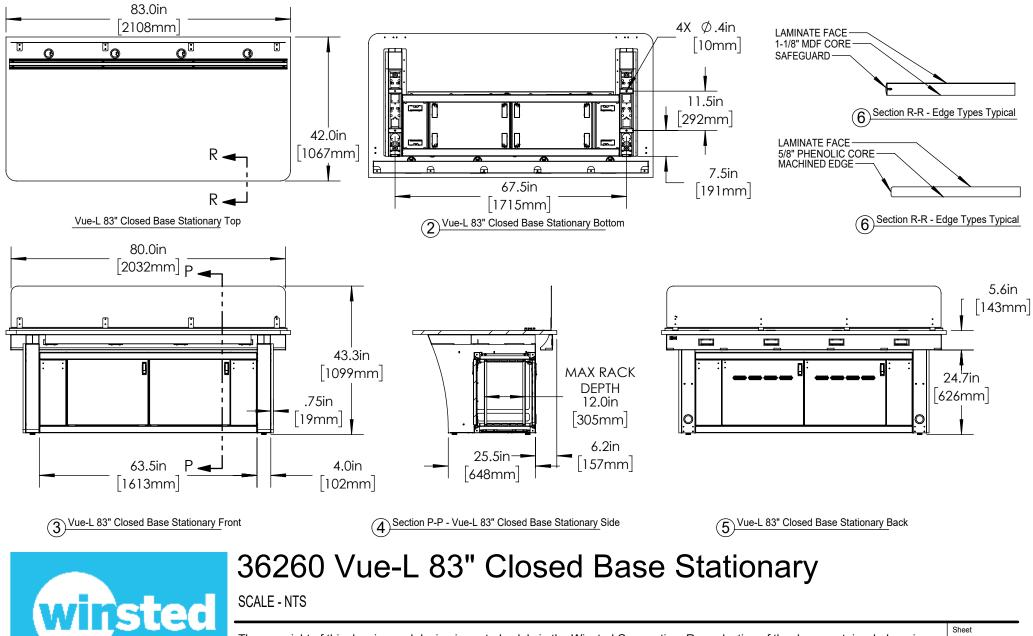
36260 Vue-L 83" Closed Base Stationary

SCALE - NTS

winsted

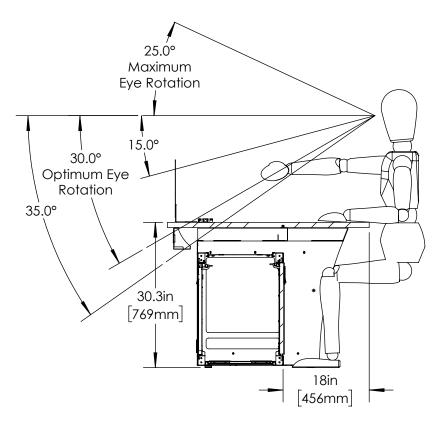
The copyright of this drawing and design is vested solely in the Winsted Corporation. Reproduction of the document, in whole or in part, is prohibited other than with the express permission of the above company.

Sheet 2/4



The copyright of this drawing and design is vested solely in the Winsted Corporation. Reproduction of the document, in whole or in part, is prohibited other than with the express permission of the above company.

 $\frac{3}{4}$



1 Vue-L 83" Closed Base Sit/Stand Ergonomic Detail - Sitting



36260 Vue-L 83" Closed Base Stationary Ergonomic Details

SCALE - NTS

The copyright of this drawing and design is vested solely in the Winsted Corporation. Reproduction of the document, in whole or in part, is prohibited other than with the express permission of the above company.

4/4

Sheet