SYSTEM DESCRIPTION

SYSTEM CAPABLE OF SUPPORTING SPECIFIED ELECTRONICS. PRE-ENGINEERED MODULAR CONSTRUCTION.

SUPPLIED KNOCKED-DOWN; ASSEMBLY ACCOMPLISHED WITHOUT NEED FOR WELDING OR MODIFICATIONS. CONSTRUCTED OF STEEL SUPERSTRUCTURE FRAMEWORK CONSISTING OF END FRAMES CONNECTED BY HORIZONTAL MODESTY PANEL (STEEL SHEET INCORPORATING EASY-ACCESS CABLE RACEWAY). TWO 1.5X3IN CABLE MANAGEMENT RACEWAYS PER WORK SURFACE, INTEGRATED CABLE CHANNEL IN BASE.

OUICK-RELEASE LIFT-OFF ACCESS PANELS LOCATED ON INSIDE OF EACH END FRAME.

COMPRISED OF STEEL END FRAMES WITH ELECTRIC-LIFT LEGS.

WORK SURFACES WITH INTEGRATED BLACK ANODIZED ALUMINUM VERSA-TRAK MOUNTING SYSTEM FOR LCD MONITOR ARRAYS.

ELECTRIC LIFT LEGS OPERATE AT 38MM/S AND ACCEPT 90LBS PER COLUMN. WORK SURFACE HEIGHT ADJUSTMENT FROM 30 TO 46IN HIGH.

FRAME	36100	VUE-L59"					
BASE	OPEN		HEIGHT ADJUSTABLE		STATIONARY		
FINISH	BLACK POWDER (COAT	<u>\</u> T				
WORK SURFACE	SINGLE	🗌 DUAL					
	🗌 1-1/8" LAM	🗌 1-1/8 CE		🗌 1-1/8" TF	5/8	3" CL	
	🗌 BLACK	WHITE	🗌 GRAY	🗌 MAPLE	🗌 WALNUT	OTHER	
VERTICAL PANEL	🗌 ¾'' LAM	🗌 ¾" TF					
	🗌 BLACK	🗌 WHITE	🗌 GRAY	🗌 MAPLE	🗌 WALNUT	🗌 OTHER	
IFTING COLUMNS	ONE SET OF TWO	ONE SET OF TWO COLUMNS (2 TOTAL)					
POWER COMPATIBILITY	110v	240v					
PRIVACY PANEL	PERFORATED	ACOUSTIC	AL LIGHTING				
CONTROL INTERFACE	🗌 ANALOG	SYNERGY					
FEATURES	CPU PEDESTAL						
	VERSA-TRAK						

WARRANTY

LIMITED LIFETIME WARRANTY ON ALL FIXED STEEL STRUCTURE FRAME COMPONENTS 10-YEAR WARRANTY ON ADJUSTABLE, SLIDING, OR HINGES COMPONENTS 10-YEAR WARRANTY ON LAMINATED SURFACES 5-YEAR WARRANTY ON POWER ACTUATED LIFT MECHANISMS 2-YEAR WARRANTY ON GENERAL ELECTRICAL COMPONENTS



36100 Vue-L 59" Open Base Sit-Stand

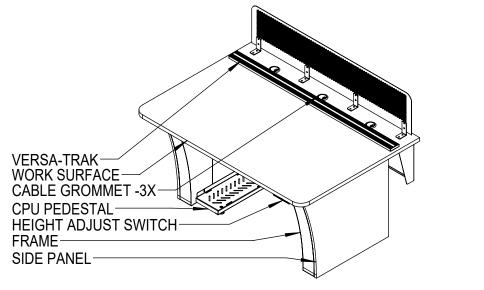
SCALE - NTS

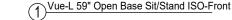
The copyright of this drawing and design is vested solely in the Winsted Corporation. Reproduction of the document, in whole or in part, sheet is prohibited

other than with the express permission of the above company.

1

WINSTED 10901 Hampshire Ave. S Bloomington, MN 55438 800-447-2257 info@winsted.com winsted.com



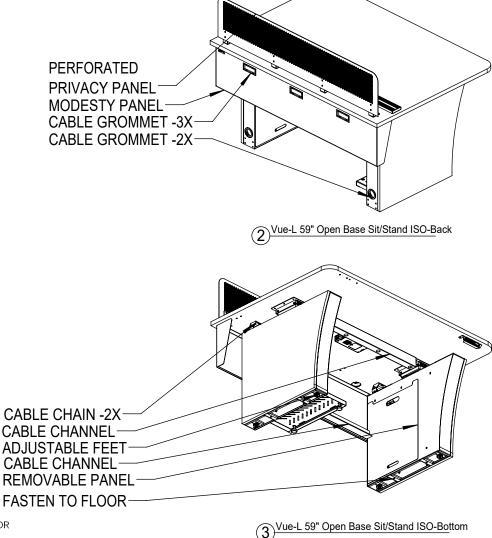


NOTES:

- WORK SURFACES AVAILABLE IN:
 - 0 1-1/8" LAMINATE (LAM), COMFORT EDGE (CE), TRUFORM (TF)
 - O 5/8" COMPACT LAMINATE (CL)
 - VERTICAL PANELS AVAILABLE IN:
 - O ¾" LAM INATE (LAM)
 - O 3/4" TRUFORM (TF)
- APPLIES TO ALL SURFACES:
 - O LAMINATE FACE COLORS: BLACK, WHITE, GRAY, MAPLE & WALNUT
 - O GRAIN FINISH RECOMENDED FOR VERTICAL SURFACES ONLY
- EDGE CONDITIONS (SECTION SHOWN ON SHEET 3, DETAIL 6)
 - O WORK SURFACES
 - LAM: SAFEGUARD (T-MOLDED POLYETHYLENE PVC)
 - CE: COMFORT EDGE (URETHANE MOLDED SHAPED EDGE)
 - TF: TRUFORM (THERMOFOIL FORMED TO SURFACE AND EDGE)
 - CL: MACHINE-SHAPED EXPOSED PHENOLIC RESIN CORE
 - O VERTICAL PANELS

winsted

- LAM/CE: PVC EDGE-BANDING BLACK OR MATCH SURFACE COLOR
- TF: THERMOFOIL FORMED TO SURFACE AND EDGE



36100 Vue-L 59" Open Base Sit-Stand

SCALE - NTS

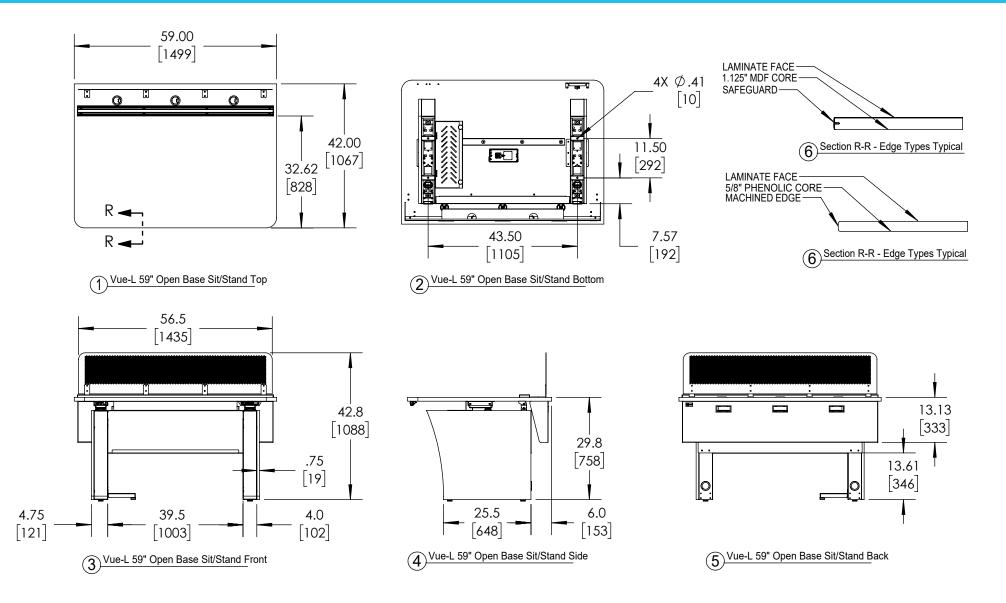
The copyright of this drawing and design is vested solely in the Winsted Corporation. Reproduction of the document, in whole or in part, is prohibited

other than with the express permission of the above company.

Sheet

TED 10901 Hampshire Ave. S Bloomington, MN 55438

3

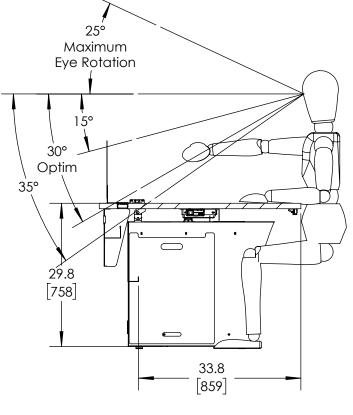


36100 Vue-L 59" Open Base Sit-Stand

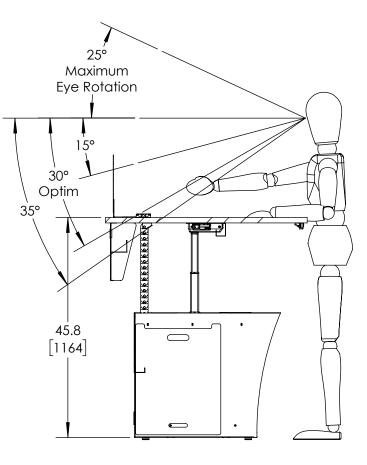
SCALE - NTS winsted

Sheet The copyright of this drawing and design is vested solely in the Winsted Corporation. Reproduction of the document, in whole or in part is prohibited

other than with the express permission of the above company.







Vue L Open Base Sit/Stand Ergonomic Detail - Sitting



36100 Vue L Open Base Sit-Stand Ergonomic Details SCALE - NTS

The copyright of this drawing and design is vested solely in the Winsted Corporation. Reproduction of the document, in whole or in part is prohibited other than with the express permission of the above company.

Sheet